

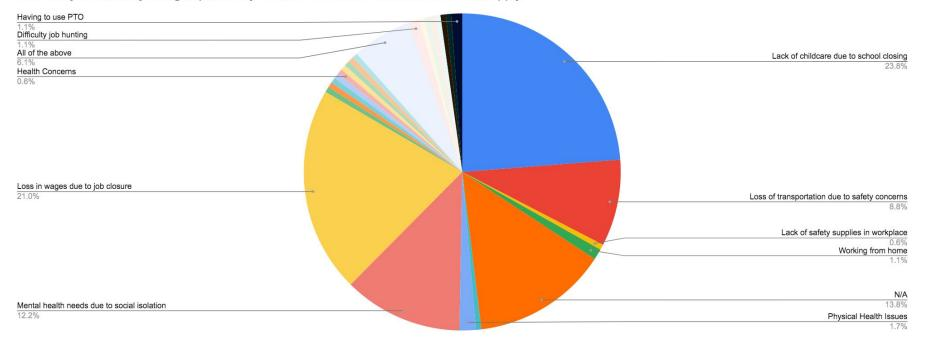
Community Impact Survey

As of April 17th

With 166 Survey Respondents

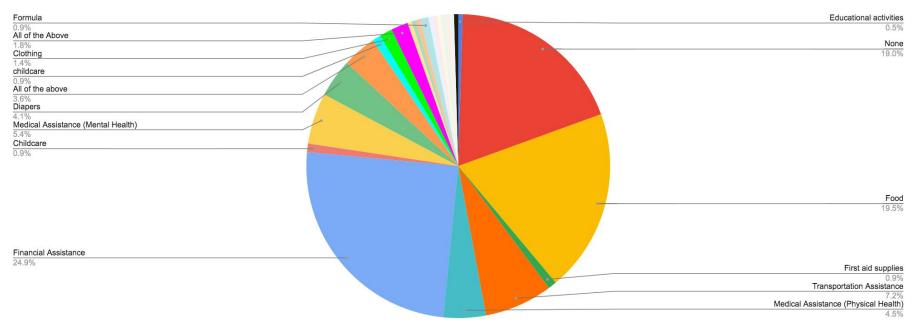
IMPACT

How are you currently being impacted by Covid-19? Please check all boxes that apply.



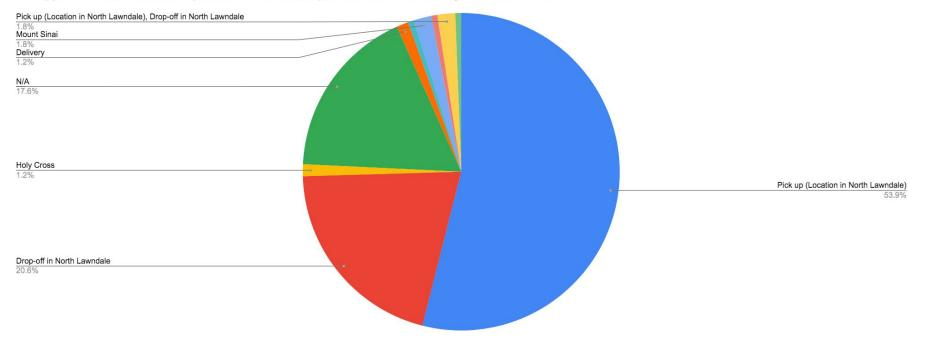
NEEDS

If you are experiencing any needs currently due to Covid-19 and the shelter in place orders, please check all of the boxes that apply to your current needs.



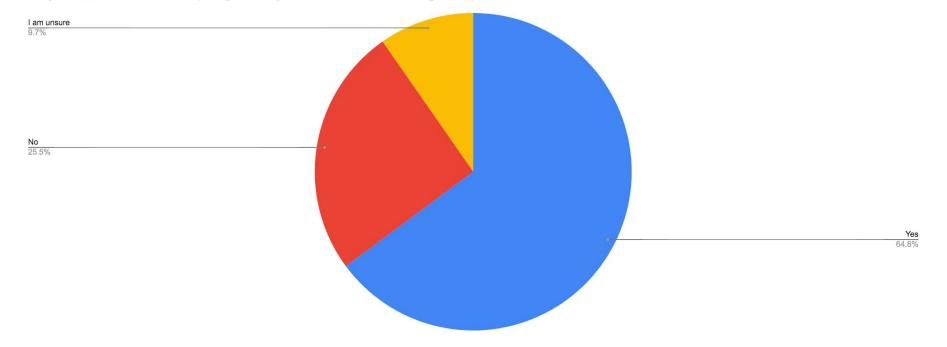
SUPPLY PICKUP

If supplies became available, please select which option would be best for you to receive them.



LONG TERM IMPACT

Do you think Covid-19 will impact you and your families life in the long run?



EMPLOYMENT INDUSTRY

What industry do you currently work in?

Social Service		Nonprofit
0.6% Transportation		0.6%
Transportation		
1.3%		
Unemployed		
1.3% Sanitation		
1.3%		
Chaplaincy		
0.6%		
Frederica		
Food service 4.4%		
outpatient registration 0.6%		
0.6%		
Administrative		
8.2%		Health Care
		53.2%
Public Service		
12.0%		
12.070		